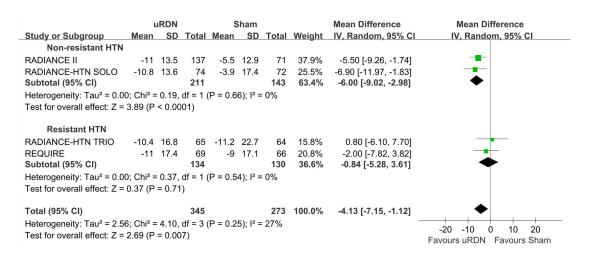
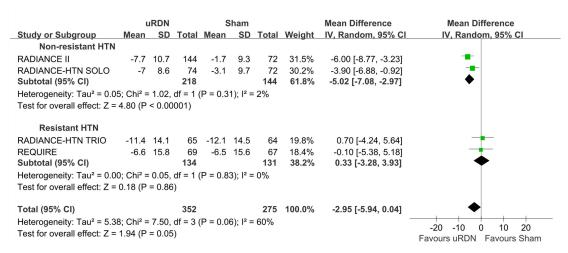


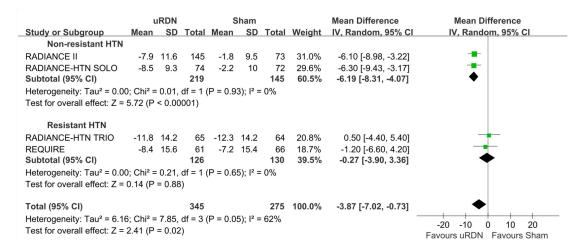
## Supplementary Figure 1 Home systolic blood pressure in subgroup analysis.



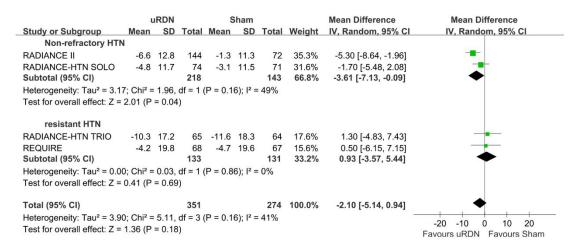
## Supplementary Figure 2 Office systolic blood pressure in subgroup analysis.



Supplementary Figure 3 24 hours ambulatory systolic blood pressure in subgroup analysis.



## Supplementary Figure 4 Daytime ambulatory systolic blood pressure in subgroup analysis.



Supplementary Figure 5 Nighttime systolic blood pressure in subgroup analysis.